

Installation manual

M Deskstand Workstation I

EAN: 7 350 073 734 337

ar	تيبثتلا ليلد
----	--------------

da

Instalační manuál

de Installationsanleitung

Installationsmanual

(ee) Paigaldusjuhend

(el) Οδηγίες εγκατάστασης

(es) Manual de instalación

(fi) Asennusohje

(fr) Installation Manuel

he הנקתה ךירדמ

hu Szerelési kézikönyv

Manuale di installazione

qį 取り付け説明書

kr 설치 설명서

(i) Montavimo instrukcija

(t) Uzstādīšanas rokasgrāmata

nl Installatie handleiding

(no) Installasjonshåndbok

Pl Instrukcja instalacji

pt Manual de instalação

(ro) Manual de instalare

ru Инструкция по установке

(sk) Inštalačný manuál

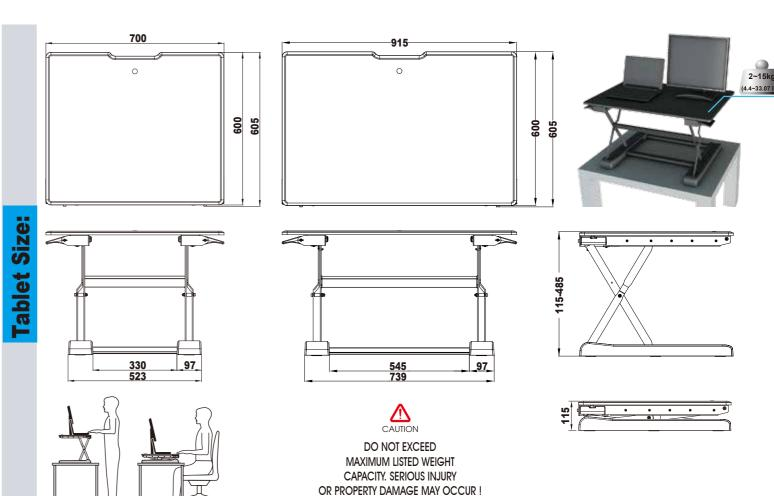
(sl) Navodila za montažo

(sv) Installationsmanual

Montaj kılavuzu

(zh) 安装手册





WARRANTY CARD

MULTIBRACKETS ™ Limited Warranty

Multibrackets warrants its products to be free of defects in material and workmanship for the product's Warranty Period. The Warranty Period commences on the original purchase

All Multibrackets products are covered by a limited product warranty:

• FIVE (5) years for metal video monitor mounts: all racks

•TWO (2) years for gaslifts and sit-stand workstations

•ONE (1) year for all motorized and/or automated products, plastic speaker mounts; all speaker stands; all furniture; all wood (MDF) accessories

For warranty claims made during the Warranty Period, MULTI BRACKETS will replace any defective product part free of charge Should a part on your Multibrackets product fail, please create an RMA case on www.multibrackets.com/support to make a warranty claim. We will await your documentation and then discuss the problem with you and once we confirm the product is under war. ranty, we will ship replacement parts to you. This Limited Warranty does not cover the costs of removing and replacing defective parts from your Multibrackets product. So, if your problem requires a

repair technician, you must pay any labor charges.
This Limited Warranty extends only to the original purchaser of the product and is automatically void if your Multibrackets product is modified in any way, improperly installed, taxed beyond its stated weight capacity or otherwise misused or abused. All Multibrackets products are intended for indoor use only and any

M U L T I B R A C K E T S . C O M

outdoor use voids this Limited Warranty. The Limited Warranty for wall and ceiling mounts is void if the mount is moved from its initial nstallation. To the maximum extent permitted by applicable law, Multibrackets disclaims any other warranties, express or implied including warranties of fitness for a particular purpose and war-ranties of merchantability. Multibrackets will not be liable for any damages whatsoever arising out of the use or inability to use its products, even if Multibrackets has been advised of the possibility of such damages. To the maximum extent permitted by applicable law, Multibrackets disclaims any responsibility for incidental or consequential damages.

Multibrackets ™ Stockholm Sweden 2016, www.multibrackets.com

Warning: Because mounting surface materials can vary widely, it is imperative that you make sure mounting surface is strong enough to handle mounted product and equipment.

WARNING DO NOT place hands on or near support bars. Pinch points are created during lifting and lowering the worksurface. Failure to follow these







Warning: impact hazard! On the working surface under tension, moving parts can be squeezed and

To improve the vertical adjustment of the working table top the removal

and property damage!

equipment. Not paying attention to this warning can lead to serious personal injury



Warning: impact hazard! Moving parts can be squeezed and cut. Lift up the desk and lift the product to

its top position. Need two people to lift this product away from desk.

Do not tip the product side or upside down. The product must always remain upright.

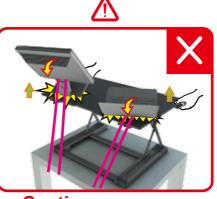
Please pay attention to these warnings, may lead to unexpected movements of the lifting mechanism may result in serious personal injury and



Caution:

personal injury.

In order to avoid the potential of the pinch cable it is important to follow the instructions of the cable wiring. In this manual. If you do not follow these instructions, may cause damage to equipment or



Caution:

Leave enough slack in cable to allow for full range of vertical motion . Failure to heed this warning may result in property damage and or personal injury.



Caution:

Keep the display and notebook computer base fully reflects the working table space. Make the base of any part or stand Hanging edge may cause property damage or personal



Caution:

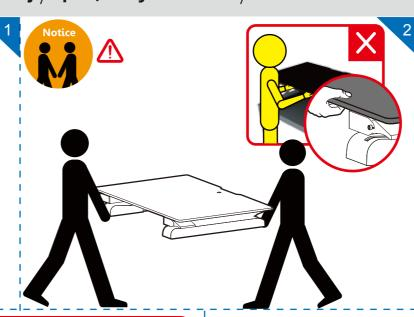
Raise worksurface slowly. Raising worksurface too fast may create an unstable situation resulting in property damage and or personal injury.

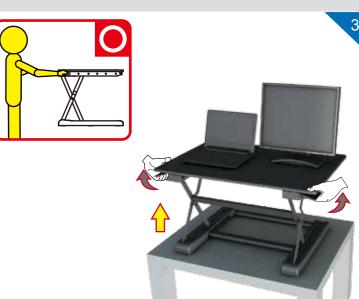
包裝零件 / Enclosed Parts / 梱包部品及びアクセサリ/Parties cloisonnées Medföljande delar / Mitgelieferte Teile / Componentes suministrados Peças incluidas / Załączane Częście / Enclosed части Parti incluse //

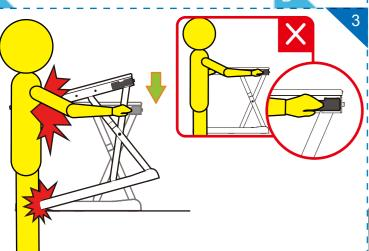
安裝步驟及方式/Installation/Process/取り付け方法/Méthode d'installation/Installationsvorgang/Proceso de instalación / Processo da instalação/Proces Instalacji/Процесс установки/Processo di installazione/Installationsprocess/설치 과정















Caution:

Leave enough slack in cable to allow for full range of vertical motion . Failure to heed this warning may result in property damage and or personal injury.

